## Friday 5th February 2021

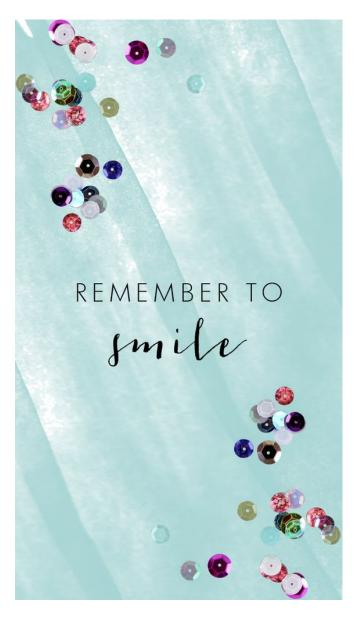
Hello everyone,

Don't forget our zoom call at Ilam today and to come dressed up in something that makes you YOU! Also, make sure you lay out your A4 pieces of paper on the floor with the tricky troll words written on them for our game! Here are the tricky troll words: I, no, the, go, to, into, he, she, we and me.

Have a super fun day and remember to send me in your PE scores for this week!

See you soon!

Mrs Cole





## Subject Resources List

# Handwriting:

- Whiteboard
- Whiteboard pen OR
- Pencil
- Exercise Book/Paper

#### Phonics:

- Whiteboard
- Whiteboard pen
- Pencil
- Exercise book

### Maths:

 8 flashcards with numbers or number representation drawn on them from I-8 (two cards have to have the same amount on them - see the teaching video)

# Literacy:

- · Pencil
- Exercise book
- Phonics sound mat

# Art (den sculpture):

 Art materials to make a sculpture - you can use the salt dough recipe I have put in the task box or use other things in your home (e.g., play dough, cardboard boxes, clay etc.)

PE	Remember to take part in the PE challenges
	for this week and don't forget to send me
	your scores (outlined in the document posted
	on ClassDojo).

Handwriting (10 minutes)

Can you practice the letter w?

Don't forget you don't have to use a pencil and paper. You could use salt, playdough, rice and more!

Try writing:


W

worm

wiggly

a wiggly worm

This video might help:



https://www.youtube.com/watch?v=5xKIFvVGlgg

Phonics (20-30 minutes)

Today we are revising the 'th' digraph. Watch the teaching video below:





Phonics Phase 4 'th'

https://www.loom.com/share/b6d102d0lfld49308 Oeccb2ad396ed42

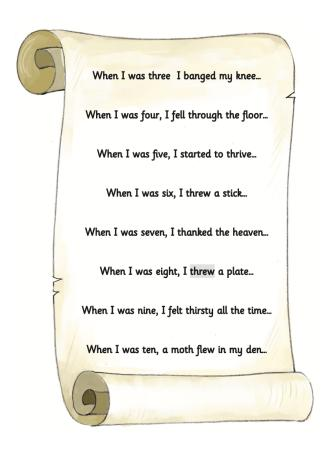
th, th, this way that way

Practise saying the 2 sounds and making the right mouth and tongue shapes (voiced and unvoiced).

See the task on the next page

#### Task:

Read the scroll, add sound buttons and zips to th words, do the action each time

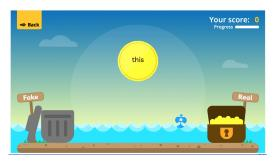


#### Extension:

Play Buried Treasure!

https://www.phonicsplay.co.uk/resources/phase/3/ buried-treasure

Selecting Phase 3 'th', read and sort the real and Beegu words.



Here are the login details:

username: Robin 21 password: robins

Maths (20 minutes)

# Today we are continuing to learn about the composition of 6, 7 and 8.

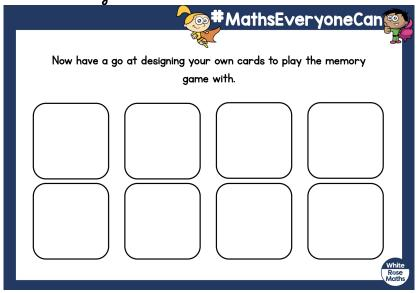
Watch the teaching video below:




Reception Maths Friday 5th February 2021

https://www.loom.com/share/2cbb73d614a242c9a841 6fab916ba181

Task: Have a go at designing your own cards using numbers from 0-8!



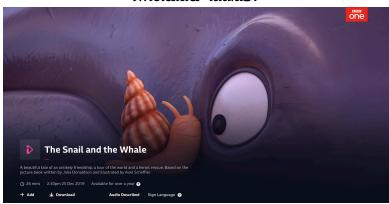
I have made an online quiz for this game if you would like to play this! I have included numbers 4, 5, 6, 7 and 8!



https://wordwall.net/play/10435/518/788

**Cost and Found.**  Remember to say your sentence first, count the words, use a capital letter at the beginning, use finger spaces, your sound mats and to keep reading your writing.  **Art (20-30 minutes)*  **Task:** Using the design of your den you built on Wednesday, your task today is to make a sculpture of it! You may want to make some sal dough to make your sculpture- here is a link to a recipe:  **https://www.hhcgaadfaad.com/hawta/guide/haw-make-salt-dough-recipe**  However, you can use anything to make your de sculpture - from cutting and joining cardboard boxes to using playdough as a representation!  **Join in with this super fun and cool dance!!**  **PSHEKS::Super Mood Movers - Fit and well**  **PSHEKS::Super Mood Movers - Fit and well**		T
words, use a capital letter at the beginning, use finger spaces, your sound mats and to keep reading your writing.  Art (20-30 minutes)  Sculpture of your den  Task:  Using the design of your den you built on Wednesday, your task today is to make a sculpture of it! You may want to make some sal dough to make your sculpture- here is a link to a recipe:  https://www.bbcgoodfood.com/howto/guide/how-make-salt-dough-recipe  However, you can use anything to make your de sculpture - from cutting and joining cardboard boxes to using playdough as a representation!  Join in with this super fun and cool dance!!  PSHE KS1: Super Mood Movers - Fit and well  BE Made Super Mood Movers - Fit and well	Literacy (15-20 minutes)	Use this time today to complete your story of 'Lost and Found'.
Task: Using the design of your den you built on Wednesday, your task today is to make a sculpture of it! You may want to make some sal dough to make your sculpture- here is a link to a recipe:  https://www.bbcgoodfood.com/howto/guide/how- make-salt-dough-recipe  However, you can use anything to make your de sculpture - from cutting and joining cardboard boxes to using playdough as a representation!  Join in with this super fun and cool dance!!  PSHE KS1: Super Mood Movers - Fit and well  BEC Trade-Super Mood Movers - Fit and well		words, use a capital letter at the beginning, use finger spaces, your sound mats and to keep
Using the design of your den you built on Wednesday, your task today is to make a sculpture of it! You may want to make some sal dough to make your sculpture- here is a link to a recipe:  https://www.bbcgoodfood.com/howto/guide/how- make-salt-dough-recipe  However, you can use anything to make your de sculpture - from cutting and joining cardboard boxes to using playdough as a representation!  Yoga or Dancing/Singi ng  PSHE KS1: Super Mood Movers - Fit and well  BECTROL' Super Mood Movers - Fit and well		Sculpture of your den
Using the design of your den you built on Wednesday, your task today is to make a sculpture of it! You may want to make some sal dough to make your sculpture- here is a link to a recipe:  https://www.bbcgoodfood.com/howto/guide/how- make-salt-dough-recipe  However, you can use anything to make your de sculpture - from cutting and joining cardboard boxes to using playdough as a representation!  Yoga or Dancing/Singi ng  PSHE KS1: Super Mood Movers - Fit and well  BECTROL'- Super Mood Movers - Fit and well		Tach.
Wednesday, your task today is to make a sculpture of it! You may want to make some sal dough to make your sculpture- here is a link to a recipe:  https://www.bhcgoodfood.com/howto/guide/how-make-salt-dough-recipe  However, you can use anything to make your de sculpture - from cutting and joining cardboard boxes to using playdough as a representation!  Yoga or Dancing/Singi ng  PSHE KS1: Super Mood Movers - Fit and well  PSHE KS1: Super Mood Movers - Fit and well		
sculpture of it! You may want to make some sal dough to make your sculpture-here is a link to a recipe:  https://www.bbcgoodfood.com/howto/guide/how-make-salt-dough-recipe  However, you can use anything to make your de sculpture - from cutting and joining cardboard boxes to using playdough as a representation!  Join in with this super fun and cool dance!!  PSHE KS1: Super Mood Movers - Fit and well  BECT TRUCK - Super Mood Movers - Fit and well		
dough to make your sculpture-here is a link to a recipe:  https://www.bbcgoodfood.com/howto/guide/how-make-salt-dough-recipe  However, you can use anything to make your de sculpture - from cutting and joining cardboard boxes to using playdough as a representation!  Join in with this super fun and cool dance!!  PSHE KS1: Super Mood Movers - Fit and well  BECT TROOK Super Mood Movers - Fit and well		· · ·
A recipe:  https://www.bhcgoodfood.com/howto/guide/how-make-salt-dough-recipe  However, you can use anything to make your de sculpture - from cutting and joining cardboard boxes to using playdough as a representation!  Join in with this super fun and cool dance!!  PSHE KS1: Super Mood Movers - Fit and well  BDC Touch - Super Mood Movers		
https://www.bbcgoodfood.com/howto/guide/how-make-salt-dough-recipe  However, you can use anything to make your de sculpture - from cutting and joining cardboard boxes to using playdough as a representation!  Join in with this super fun and cool dance!!  PSHE KS1: Super Mood Movers - Fit and well  BBC Teach - Super Mood Movers		· ·
However, you can use anything to make your de sculpture - from cutting and joining cardboard boxes to using playdough as a representation!  Join in with this super fun and cool dance!!  PSHE KS1: Super Mood Movers - Fit and well  BBC Teach - Super Mood Movers		
However, you can use anything to make your de sculpture - from cutting and joining cardboard boxes to using playdough as a representation!  Join in with this super fun and cool dance!!  PSHE KS1: Super Mood Movers - Fit and well  BBC Teach - Super Mood Movers		https://www.bbcgoodfood.com/howto/guide/how-
sculpture - from cutting and joining cardboard boxes to using playdough as a representation!  Yoga or Dancing/Singing  PSHE KS1: Super Mood Movers - Fit and well  BBC Teach > Super Mood Movers		
sculpture - from cutting and joining cardboard boxes to using playdough as a representation!  Yoga or Dancing/Singing  PSHE KS1: Super Mood Movers - Fit and well  BBC Teach > Super Mood Movers		
boxes to using playdough as a representation!  Yoga or Dancing/Singi ng  PSHE KS1: Super Mood Movers - Fit and well  BBC Teach - Super Movers - Super Mood Movers		· · · · · · · · · · · · · · · · · · ·
Join in with this super fun and cool dance!!  PSHE KS1: Super Mood Movers - Fit and well  BBC Teach > Super Movers > Super Mood Movers		
Dancing / Singing  PSHE KS1: Super Mood Movers - Fit and well  BBC Teach > Super Movers > Super Mood Movers	Vac a ar	i i i i i i i i i i i i i i i i i i i
PSHE KS1: Super Mood Movers - Fit and well  BBC Teach > Super Movers > Super Mood Movers	Dancing/Singi	Join in with this super fun and cool dance!!
		PSHE KS1: Super Mood Movers - Fit and well
		https://www.bbc.co.uk/teach/supermovers/pshe-

Story time/ Dough Disco Here's a Friday treat! Watch the Julia Donaldson story video 'The Snail and the Whale' if you would like!



https://www.bbc.co.uk/iplayer/episode/m000cslw/t he-snail-and-the-whale